

## FOR SALE

\$1,465,000

1212-1218 NW GLISAN STREET

PRIME COMMERCIAL PROPERTY FOR SALE



www.debbiethomas.com

**TAMER RIAD** 503.407.4328

DEBBIE THOMAS 503.226.2141 deb@debbiethomas.com

tamer@debbiethomas.com


## RETAIL SPACES

2,500 SF single story retail in the heart of the Pearl District, just off of 13th Avenue and on the main thoroughfare, Glisan Street. Surrounded by some of the neighborhoods' most iconic condominium and apartment buildings, this is a one of a kind property in a prime location. Byways Cafe and Sheepskin of Oregon currently occupy the spaces.

YEAR BUILT | 1927 BUILDING AREA | 2,500 SF ZONING | EX TAXES | \$4,699.78 (2017)

Two tenants in place, one with a renewal option. Please call for details!





4/15/2019

# EXPLORE THE PEARL DISTRICT







#### SHOP

Oblation Papers KEEN Footwear Anthropologie Madewell The North Face Dr. Martens Fjällräven West Elm Sur La Table
Lululemon
Filson
Halo Shoes
Free People
House of Lolo
Room & Board
Hanna Andersson

#### EAT

Lovejoy Bakers
Daily Cafe
Little Big Burger
Deschutes Brewery
TILT
Prasad
River Pig Saloon
Oven and Shaker

Andina
Bluehour
Irving St. Kitchen
Verde Cocina
Bambuza Vietnam Kitchen
Brix Tavern
Cha Cha Cha Taqueria
Barista

#### PLAY

Portland Center Stage Powell's Books BrewCycle Jamison Square The Fields Park Labyrinth Escape Games
Planet Granite
Jimmy Mak's
BLICK Art Materials
Living Room Theaters

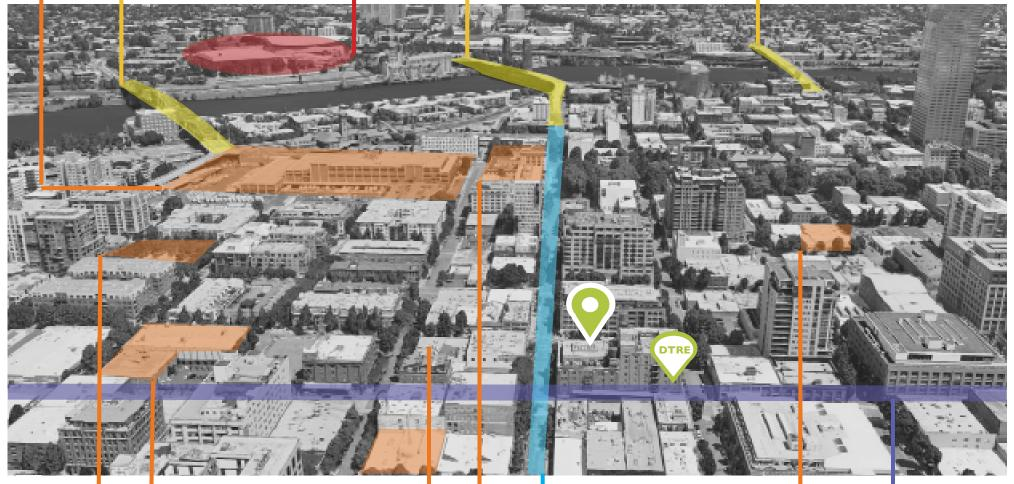
## THE HEART OF THE PEARL DISTRICT

POST OFFICE DEVELOPMENT **BROADWAY BRIDGE** 

**IMODA CENTER** 

STEEL BRIDGE

**BURNSIDE BRIDGE** 



24 HOUR FITNESS

JAMIESON SQUARE PARK

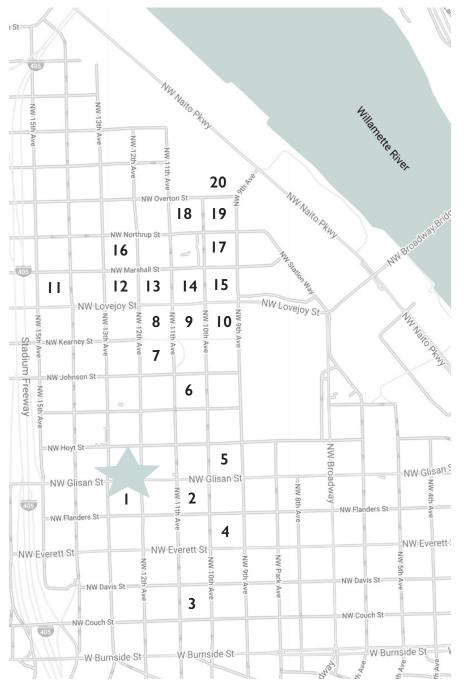
NW GLISAN

PRASAD NW 13TH AVE

PACIFIC NORTHWEST COLLEGE OF ART

**IIMMY MAK'S** 

### NEIGHBORHOOD DEVELOPMENT



#### **DEMOGRAPHICS 0-5 miles**

Households by Income 2019		Population	
\$500,000 or more	6,582	2024 Projection	444,441
\$250,000 to \$499,999	11,154	2019 Estimate	418,584
\$200,000 to \$249,999	9,545		
\$150,000 to \$199,999	17,309		

The Pearl District, once-industrial neighborhood, rapidly transformed into one of the city's most expensive neighborhoods. Located to the east of NW Portland/Nob Hill and just north of the central business district. The Pearl District is bordered by NW Broadway to the east & NW 16th/l-405 to the west. There are approximately 26,742 existing and planned residential units in the Pearl District, with that follows grocery, service, boutique retail stores, big box retail, restaurants, bars, and coffee shops.

- I CHOWN PELLA LOFTS 412 NW 13th Ave. | **68 condos**
- 2 THE GREGORY 420 NW 11th Ave. | 133 condos
- 3 THE HENRY 1020 NW Couch St. | 123 condos
- **4** THE ELIZABETH 333 NW 9th Ave. | **182 condos**
- 937 CONDOMINIUMS937 NW Glisan St. | 114 condos
- 6 TANNER PLACE 1030 NW Johnson St. | 120 condos
- 7 RIVERSTONE 821 NW 11th Ave. | 123 condos
- **8** KEARNEY PLAZA 931 NW 11th Ave. | **131 units**
- 9 PARK PLACE 922 NW 11th Ave. | 131 units
- 10 BURLINGTON TOWER 900 NW Lovejoy St. | 155 units

- II ENSO 1400 NW Marshall St. | 160 units
- 12 ASA FLATS + LOFTS 1200 NW Marshall St. | 231 units
- 13 STREETCAR LOFTS 1030 NW 12th Ave. | 139 units
- 14 THE METROPOLITAN
  1001 NW Lovejoy St. | 121 units
- 15 LOVEJOY STATION 1040 NW 10th Ave. | 181 units
- 16 THE WYATT 1221 NW Marshall St. | 245 units
- 17 THE LEXIS
  225 NW 9th Ave. | 139 units
- **18** THE COSMOPOLITAN 1075 NW Northrup St. | **150** units
- 19 THE PINNACLE 1210 NW 9th Ave. | 176 units
- 20 THE ENCORE 941 NW Overton St. | 177 units



**TAMER RIAD** | 503.407.4328 tamer@debbiethomas.com

DEBBIE THOMAS | 503.226.2141 deb@debbiethomas.com

## DEBBIE THOMAS REAL ESTATE Your Urban Real Estate Resource

503.226.2141 debbiethomas.com

402 NW 13th Ave Portland, OR 97209